Welcome! We will begin shortly.

Teaching in Blended/Hybrid Models Webinar Series

Preparing to Balance It All





All attendees are muted upon entry. If you can see the slide and hear the music, then you are all set.

DEFINITIONS

Online Learning Spectrum

Face-to-Face

Class sessions take place 100% in a traditional "bricksand-mortar" classroom. Technology may or may not be used to enhance learning.

Web-Enhanced

Class sessions take place in a traditional classroom, but technology is used to facilitate activities, deliver content, and/or assess students.

Less Online

Hybrid

Online and face-toface instruction are integrated, with a substantial amount of "seat time" in the traditional classroom substituted with internet-based activities.

Online

Nearly all instruction, interaction, and activities take place online; may or may not include a faceto-face orientation or proctored exam(s).

More online

An Introduction to Hybrid Teaching, Learning Technologies

Today's Panelists:



Kira Martelli



Kurt Hassenpflug



Kathleen Young



Susan Lafond Moderator

Jolene T. DiBrango

Executive Vice President, NYSUT





Kira Martelli

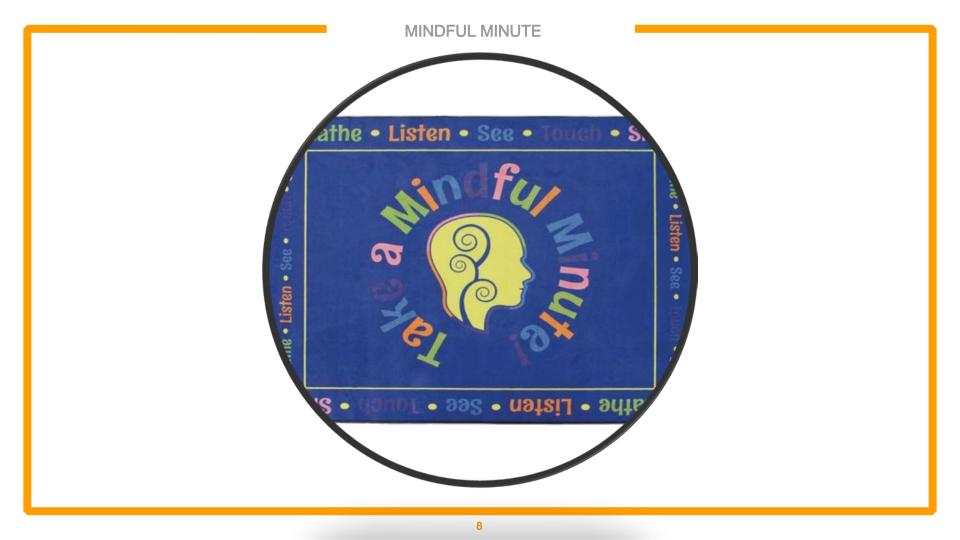
6th Grade Teacher, Massapequa Federation of Teachers



How do I manage this all?

OUR NEW BEST FRIENDS





ZONE OF REGULATION


What Zone Are You In?			
Blue	Green	Yellow	Red
	A		
Sick Sad Tired Bored Moving Slowly	Happy Calm Feeling Okay Focused Ready to Learn	Frustrated Worried Silly/Wiggly Excited Loss of Some Control	Mad/Angry Mean Yelling/Hitting Disgusted Out of Control

DO NOW OR START NOW



PLANNING YOUR DAY







- ⊡ Leaving comments in document for record keeping, as evidence for meeting and calls with parents.
- Specific time periods to finish assigned work.
- Emailing parents immediately with any issues. Keep it positive!
- Update your grading online ASAP, with comments, missing assignments and late notices.



2

Kurt Hassenpflug

ELA and ENL Teacher, North Colonie Teachers' Association

Find and address inefficiencies



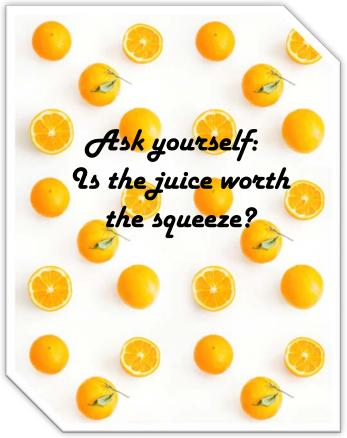
TIME SAVING TIPS: LESSON PLANNING

- "Wait, what are we doing?"
- Cast a wide net!
- Multimodal approach for delivering directions.



BE STRATEGIC WITH DIGITAL LEARNING RESOURCES

- is the most user friendly?
- is free?
- is the easiest for students to navigate QUICKLY?
- do you know the best?
- is the easiest to troubleshoot?
- integrates easiest with your
 LMS and grading software?



TIME SAVING TIPS: KNOW YOUR CONTRACT!

- ☑ Know your contract
- Advocate for training
- Subscriptions paid by district
- Attend union meetings
- Raise concerns with union reps and offer suggestions







Kathleen Young P.E. Teacher, Newburgh Teachers' Association

If you try, you risk failure. If you don't, you ensure it.

It's ok to go out on a limb

- Keep it simple.
- ⊡ Take baby steps.
- Share ideas with colleagues.
- Reflect on what worked / didn't work / could work with a tweak.
- Be forgiving.
- Celebrate successes!



- ⊡ Turn off emails at end of day
- Move away from the laptop and phone
- Set alarms for start and finish times
- Be patient with yourself and your students
- Set REASONABLE goals
- Don't expect to learn everything in a week
- 🖸 Enjoy your free time

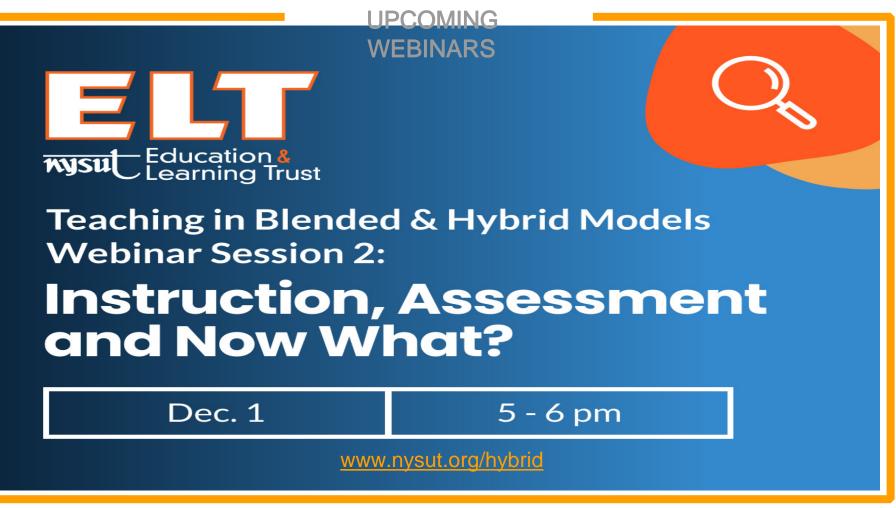


This Photo by Unknown Author is licensed under CC BY-NC-ND

TAKE TIME FOR YOURSELF







ELT RELATED TRAINING



Visit us at <u>elt.nysut.org</u> ⁽²⁾ Find us on Instagram at <u>nysutelt</u> Like/Follow us at NYSUT Education & Learning Trust - ELT